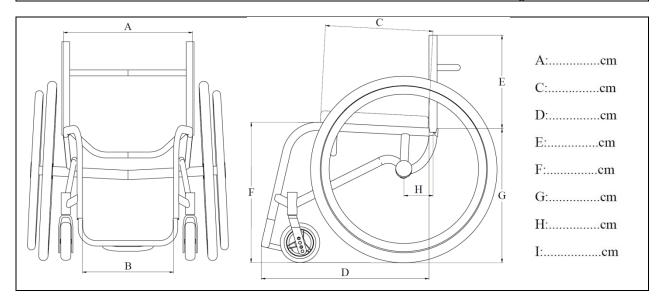

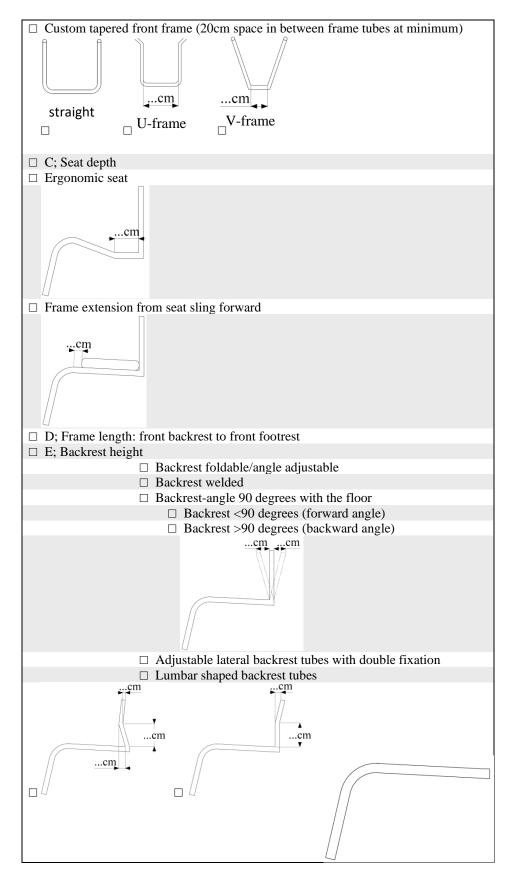
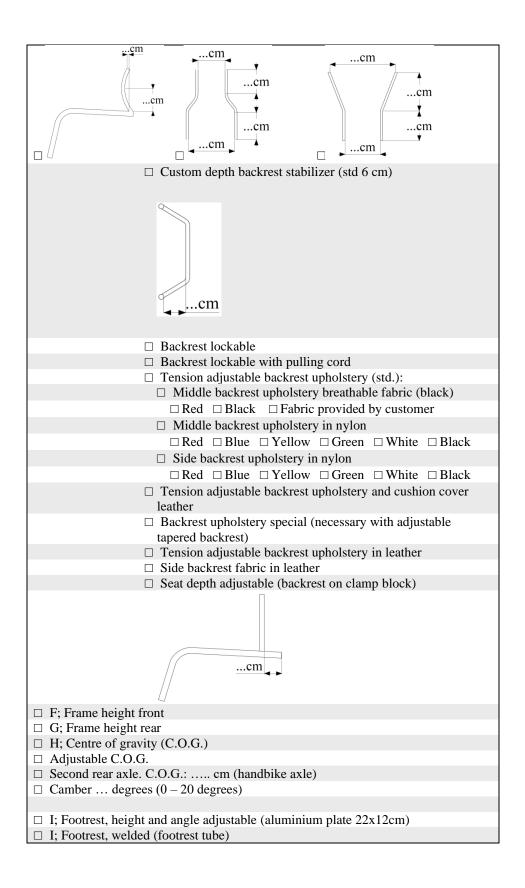
## Order form TNS Proval 2022

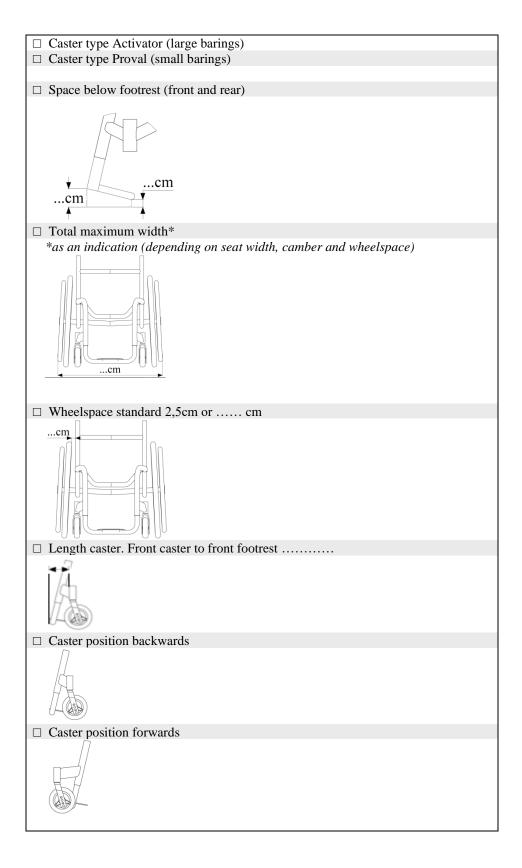
Dealer:	Advisor:	Cliënt:
Adres:		
Phone:		
Thone.		
Framenumber:	Order date:	Date of fitting:
i i uniciiunibei i	Oraci aate.	Dute of fitting.











<ul> <li>□ Urgent order, netto price (not always avai</li> <li>□ Aluminium seat plate welded on frame</li> <li>□ Scissor brakes (not available on all model</li> <li>□ Scissor brakes on a sports wheelchair (not</li> </ul>	s)	odals)
☐ Scissor brakes on a sports wheelenan (not	i available oil all life	oucis)
· •		
☐ Push/pull brakes		
☐ Push/pull brakes on a sports wheelchair	1 6 / 1 1 .	. 1
☐ Push/pull brakes, single handed	left / right o	perated
☐ Push/pull brakes, compact		
Scissor compact	Push/pull	Push/pull compact
cmcm		
! Removable sideguards add +1cm in ef		
☐ Aluminium removable sideguards with fe		
☐ Aluminium removable sideguards, std. he	eight (21cm)	
☐ Aluminium removable sideguards, custon	n measurements	
☐ Aluminium welded sideguards, with fender	er	
☐ Aluminium welded sideguards, custom m	easurements	
☐ Carbon sideguards bolt on (only with well	ded backrest)	
☐ Carbon sideguards with fender, bolt on (o	nly with welded bad	ckrest)
☐ Carbon sideguards, removable	•	·
☐ Carbon sideguards with fender, removable	e	
☐ Rubber strip on sideguards		
☐ Welded tube on sideguard (inside)		
☐ Welded tube on sideguard (outside)		
☐ Inside sideguard lined with foam, 1cm		
☐ Inside sideguard lined with foam, 2cm		
☐ Height adjustable/removable armrest (onl	y with aluminium si	ideguards)
☐ Kid ☐ std. (26cm) ☐ long (36cm)		
☐ Armrest padding straight (36 cm)		
☐ Armrest height adjustable type E.T., short	+	
☐ Armrest height adjustable type E.T., short		
Trainiest neight adjustable type E.T., long		
cm		
☐ Frame protectors, black		
☐ Anti-tip Quick Release. left		
☐ Anti-tip quick release. right		
☐ Anti-tip sportstyle, single, removable		

☐ Anti-tip sportstyle, single, welded
☐ Anti-tip sportstyle, double, welded
☐ Anti-tip, swing away, ☐ left ☐ right
□ Calf strap
☐ Feet strapping
fi fi
cm
☐ Feet strapping PVC
☐ Feet strapping A2J cm.
☐ Footplate ABS
☐ Footplate aluminium
☐ Anti slip on footplate
☐ Custom size footplate
cm
cm
☐ Raised edges on footplate (please add drawing)
Raised edges on footplate (please add drawing)
000
☐ Seperate foldable footrests, including extra stabilizer
☐ Swing away footrest (one piece)
☐ Left, including extra stabilizer
☐ Right, including extra stabilizer
□ Backwards
☐ Welded tube under footplate (wear-plate)
☐ Extra front frame stabilizer
☐ Defence bumper (sport)
☐ Full wing (not suited for Quad Rugby)
☐ Push handles foldable
☐ Heavy Duty height adjustable/removable push handles. Height from the
floorcm
<ul> <li>□ Push handles on backrest stabilizer (combine with welded or lockable backrest)</li> <li>□ Height adjustable/removable push handles. Height from the floorcm</li> </ul>
□ Push handles bold on, model TNS
☐ Hemiplegic dance handle, left. Height from the floor
☐ Hemiplegic dance handle, right. Height from the floor
☐ Walking stick tray, stainless steel quick release mount
☐ Standard swing away leg rest, 90 degrees, left
☐ Standard swing away leg rest, 90 degrees, right
☐ Standard swing away leg rest, 75 degrees, left
☐ Standard swing away leg rest, 75 degrees, right
☐ Leg rest socket welded in frame, left (leg rest not included)
☐ Leg rest socket welded in frame, right (leg rest not included)
☐ Comfort swing away leg rest, left. Including plastic kalf plate
☐ Comfort swing away leg rest, left. Including cushioned kalf plate

☐ Comfort swing away leg rest, right. Including plastic kalf plate
☐ Comfort swing away leg rest, right. Including cushioned kalf plate
☐ Safety strapping (nylon and Velcro), cm
☐ Strapping A2J 2D ☐ Small STR402 ☐ Large
☐ Strapping A2J 3D ☐ Small STR502 ☐ Large
☐ Strapping WH line
☐ Taxi fixation points, rear and front, welded (ISO 7176-19 compliant)
☐ Aluminium welded wear-plate on back axle
<ul> <li>□ Wheelchair tray, custom size (please add drawing)</li> <li>□ Wheelchair tray, mounting, welded in frame</li> </ul>
□ Frog Leg suspension front fork
☐ Mono-fork, 1,5" wide (only 4" or 5" wheels)
☐ One Arm Drive 24" / 25" / 26" left / light (not possible with HD frame)
☐ Custom One Arm Drive handrim (please add drawing)
□ Preparation for powered wheels (Alber/Decon) 12.7mm
1 1 1 1 1 1 1 1 1 1 1 1 1 1 1 1 1 1 1 1
□ 3" LED wheels
□ 3" Sport (hard)
□ 3" Frogleg extra wide
☐ 4" LED wheels
☐ 4" Sport / daily (hard)
□ 4" Soft rol
☐ 4" Star wheels
□ 5" LED wheels
□ 5" Daily (hard)
□ 5" Soft rol
□ 5" Star wheels
□ 6" Poly
□ 6" Frogleg extra wide
□ Dust caps
□ 20" Rear wheels
□ 22" Rear wheels
□ 24" Rear wheels
$\square$ Black $\square$ Silver $\square$ Red $\square$ Blue (matching forks)
□ 24" Sports wheels
☐ 24" Spinergy LX, 12 spokes (black*)
☐ 24" Spinergy SLX, 24 spokes (black*)
☐ 24" Spinergy LX with Flexrim, 12 spokes (black*)
☐ 24" Spinergy SLX with Flexrim, 24 spokes (black*)
□ 24" Off Road wheels, aluminium handrim, incl. ATB tires eff. 24"/25"/26"
□ 25" Rear wheels
□ black □ Silver □ Red □ Blue (matching forks)
□ 25" Sports wheels
☐ 25" X-Core wheels (3-spoke carbon)
□ 25" Spinergy LX 12 spokes (black*)
☐ 25" Spinergy SLX 24 spokes (black*)
☐ 25" Spinergy LX with Flexrim, 12 spokes (black*)
<ul> <li>□ 25" Spinergy LX with Flexrim, 12 spokes (black*)</li> <li>□ 25" Spinergy SLX with Flexrim, 24 spokes (black*)</li> </ul>
<ul> <li>□ 25" Spinergy LX with Flexrim, 12 spokes (black*)</li> <li>□ 25" Spinergy SLX with Flexrim, 24 spokes (black*)</li> <li>□ 26" Sports wheels</li> </ul>
<ul> <li>□ 25" Spinergy LX with Flexrim, 12 spokes (black*)</li> <li>□ 25" Spinergy SLX with Flexrim, 24 spokes (black*)</li> </ul>

☐ 26" Spinergy LX with Flexrim, 12 spokes (black)		
☐ 26" Spinergy SLX with Flexrim, 24 spokes (bl	ack*)	
☐ 28" Sports wheels		
☐ 24" Schwalbe Marathon Plus		
□ 24" Schwalbe Right Run		
□ 24" Schwalbe Camber tires, white		
□ 24" Solid tires		
☐ 25" Schwalbe Marathon Plus		
□ 25" Schwalbe Right Run		
□ 25" Schwalbe Camber tires, white		
□ 25" Solid tires		
☐ 26" Schwalbe Marathon Plus		
□ 26" Schwalbe Right Run		
□ 26" Schwalbe Camber tires, white		
□ 26" Solid tires		
□ 28" Schwalbe Camber tires, white		
☐ Handrim aluminium, short (standard)	+HPL100	□ Wide
☐ Handrim stainless steel, short	+HPL200	□ Wide
☐ Handrim stainless steel, short ☐ Handrim with silicone cover, short	+HPL200 +HPL300	□ Wide □ Wide
☐ Handrim stainless steel, short ☐ Handrim with silicone cover, short ☐ Handrim Tetra Curve (24", 25"), short	+HPL200 +HPL300 +HPL400	□ Wide □ Wide □ Wide
☐ Handrim stainless steel, short ☐ Handrim with silicone cover, short ☐ Handrim Tetra Curve (24", 25"), short ☐ Handrim Tetra Curve L (24", 25", 26"), short	+HPL200 +HPL300 +HPL400 +HPL415	□ Wide □ Wide □ Wide □ Wide
☐ Handrim stainless steel, short ☐ Handrim with silicone cover, short ☐ Handrim Tetra Curve (24", 25"), short ☐ Handrim Tetra Curve L (24", 25", 26"), short ☐ Handrim titanium, short	+HPL200 +HPL300 +HPL400 +HPL415 +HPL500	□ Wide □ Wide □ Wide □ Wide □ Wide □ Wide
☐ Handrim stainless steel, short ☐ Handrim with silicone cover, short ☐ Handrim Tetra Curve (24", 25"), short ☐ Handrim Tetra Curve L (24", 25", 26"), short ☐ Handrim titanium, short ☐ Handrim dual grip (black), short	+HPL200 +HPL400 +HPL400 +HPL415 +HPL500 +HPL600	□ Wide
☐ Handrim stainless steel, short ☐ Handrim with silicone cover, short ☐ Handrim Tetra Curve (24", 25"), short ☐ Handrim Tetra Curve L (24", 25", 26"), short ☐ Handrim titanium, short ☐ Handrim dual grip (black), short ☐ Handrim dual grip (silver), short	+HPL200 +HPL400 +HPL415 +HPL500 +HPL600 +HPL650	□ Wide
☐ Handrim stainless steel, short ☐ Handrim with silicone cover, short ☐ Handrim Tetra Curve (24", 25"), short ☐ Handrim Tetra Curve L (24", 25", 26"), short ☐ Handrim titanium, short ☐ Handrim dual grip (black), short ☐ Handrim dual grip (silver), short ☐ Handrim Woody, short	+HPL200 +HPL300 +HPL400 +HPL415 +HPL500 +HPL600 +HPL650 +HPL750	□ Wide
☐ Handrim stainless steel, short ☐ Handrim with silicone cover, short ☐ Handrim Tetra Curve (24", 25"), short ☐ Handrim Tetra Curve L (24", 25", 26"), short ☐ Handrim titanium, short ☐ Handrim dual grip (black), short ☐ Handrim dual grip (silver), short ☐ Handrim Woody, short ☐ Handrim Quadro, short	+HPL200 +HPL300 +HPL400 +HPL415 +HPL500 +HPL600 +HPL650 +HPL750 +HPL850	□ Wide
☐ Handrim stainless steel, short ☐ Handrim with silicone cover, short ☐ Handrim Tetra Curve (24", 25"), short ☐ Handrim Tetra Curve L (24", 25", 26"), short ☐ Handrim titanium, short ☐ Handrim dual grip (black), short ☐ Handrim dual grip (silver), short ☐ Handrim Woody, short ☐ Handrim Quadro, short ☐ Handrim Gekko, short	+HPL200 +HPL300 +HPL400 +HPL415 +HPL500 +HPL600 +HPL650 +HPL750 +HPL850 +HPL950	<ul> <li>□ Wide</li> </ul>
☐ Handrim stainless steel, short ☐ Handrim with silicone cover, short ☐ Handrim Tetra Curve (24", 25"), short ☐ Handrim Tetra Curve L (24", 25", 26"), short ☐ Handrim titanium, short ☐ Handrim dual grip (black), short ☐ Handrim dual grip (silver), short ☐ Handrim Woody, short ☐ Handrim Quadro, short	+HPL200 +HPL300 +HPL400 +HPL415 +HPL500 +HPL600 +HPL650 +HPL750 +HPL850	□ Wide
☐ Handrim stainless steel, short ☐ Handrim with silicone cover, short ☐ Handrim Tetra Curve (24", 25"), short ☐ Handrim Tetra Curve L (24", 25", 26"), short ☐ Handrim titanium, short ☐ Handrim dual grip (black), short ☐ Handrim dual grip (silver), short ☐ Handrim Woody, short ☐ Handrim Quadro, short ☐ Handrim Gekko, short ☐ Handrim Gekko S, short	+HPL200 +HPL300 +HPL400 +HPL415 +HPL500 +HPL600 +HPL650 +HPL750 +HPL850 +HPL950	<ul> <li>□ Wide</li> </ul>
☐ Handrim stainless steel, short ☐ Handrim with silicone cover, short ☐ Handrim Tetra Curve (24", 25"), short ☐ Handrim Tetra Curve L (24", 25", 26"), short ☐ Handrim titanium, short ☐ Handrim dual grip (black), short ☐ Handrim dual grip (silver), short ☐ Handrim Woody, short ☐ Handrim Quadro, short ☐ Handrim Gekko, short	+HPL200 +HPL300 +HPL400 +HPL415 +HPL500 +HPL600 +HPL650 +HPL750 +HPL850 +HPL950	<ul> <li>□ Wide</li> </ul>

☐ Seat cushion TNS Comfort Curve, stretch cover (Polyether contour)
☐ Seat cushion TNS Comfort Curve, waterproof cover (Polyether contour)
☐ Other type or brand cushion, price on request
Brand & type: product code:
□ RAL colour (std. gloss), RAL No colour name:
□ RAL colour (std. gloss), RAL No colour name:
· • · · · · · · · · · · · · · · · · · ·
☐ Matt finish (6% gloss)
☐ Matt finish (6% gloss) ☐ Glitter finish

If you have any special requests for the build of the wheelchair or about options, please contact us for more information, at <a href="wheelchairtechnology@tnsrijen.nl">wheelchairtechnology@tnsrijen.nl</a>.